2020-2021 Academic Year Data

Student Enrollment: 28,669 in Fall 2020

No. of Degree-Seeking Undergraduates: 17,864 (full-time) + 3,122 (part-time) = 20,986

No. of Degree-Seeking Graduates: 4,896 (full-time) + 2,391 (part-time) = 7,287

No. of Freshmen: 3,328 (full-time) + 148 (part-time) = 3,476

No. of Transfer Students: 1.891

Domestic Students - Top Five States: Texas, California, Oklahoma, Illinois, Louisiana

International Students - Top Five Countries: India, China, Taiwan, Iran, Vietnam

International Students No. of Countries: 150 Countries

Institutional Enrollment - Men and Women: 56.2% male and 43.8% female

Total Degrees Awarded: 139,658

No. of Degree Programs: **Over 140**

No. of Schools: Eight Schools - A&H, ATEC, BBS, ECS, EPPS, IS, JSOM, NSM

Student-to-Faculty Ratio: 23:1

No. Undergrad Merit Scholarships/Grants Awarded: 5,633

Total Value of Scholarships, Grants, & Self Help: \$203,541,279

No. of Companies Incorporated through Institute for Innovation and Entrepreneurship: 63

Student Stats

70.46% in top quarter of high school graduating class

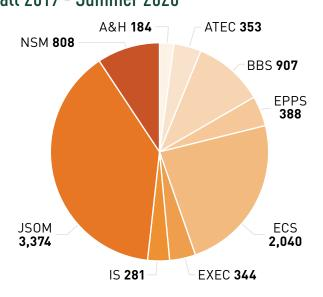
SAT 25th percentile: 1230 (Texas Average 1022) SAT 75th percentile: 1430 (Texas Average 1600) ACT 25th percentile: 26 (Texas Average 20.5) ACT 75th percentile: 33 (Texas Average 36)

Retention Rate - Fall 2019 to Fall 2020: 89.88%

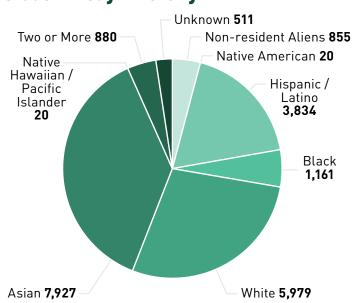
Six-Year Graduation Rate: 72%

Percent of Degrees that are STEM or Business: 76%

Total Degrees & Certificates AwardedFall 2019 - Summer 2020



Student Body Diversity

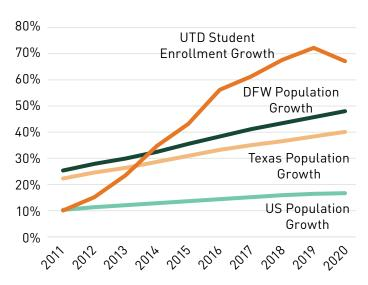


Freshmen vs. Transfers

Enrollment Growth*



UT Dallas Growth vs. Population*



* Enrollment numbers temporarily decreased in 2020 due to the COVID-19 Pandemic



